Training Course Outline Archicad



Archicad Introduction to BIM

Course Outline

- Introduction to the Archicad
 Interface
- Fundamentals of how the tools work
- How to set up your new Project
- How to create Doors and Windows in Archicad
- Modelling in Archicad
- How to use Ci Coverings Tool
- How to setup Sections and Elevations in Archicad
- Saving Views
- How to create a Site Mesh
- · How to print in Archicad
- How to do a basic Render in Archicad

Course Benefits

- Learn to use the Archicad interface quickly and easily.
- Cover the fundamental principles around how BIM Modelling works in Archicad
- Live Trainers facilitating workflows and training

Who should attend


New users to Archicad

Delivery

- Live Virtual Training
 - Face 2 Face Training
 Ci Learning (video recording)

Duration





Archicad Intermediate

Course Outline

- Working with multiple storeys in Archicad
- Understanding the Zone tool
- Creating Schedules and Lists
- Adding external drawings or files to Archicad
- Publishing documents and BIMx
- Creating a Sun Study

Course Benefits

- Become familiar with more complex tools in Archicad
- Cover the fundamental principles around how BIM Modelling works in Archicad
- Live Trainers facilitating workflows and training

Who should attend

Users with experience using Archicad and having undergone Introduction to BIM training

Delivery



- Live Virtual TrainingFace 2 Face Training
- Ci Learning (video recording)

Duration



Cost

Provided on request

Solibri

Course Outline

- Fundamentals of Solibri
- Start First Project
- Navigate through Solibri
 Interface
- Managing Models in Solibri
- Use Classifications to enrich
 Model Data
- Model Checking procedure
- Report and Communication
 Issues
- Edit and Create Rules for Model Checking
- Take-off quantities and information

Course Benefits

- Learn the best Solibri Workflows for model checking and coordination.
- Comprehensively cover essential workflows including real-world scenarios.
- Live Trainers facilitating workflow testing and enquiries.

Who should attend

New users to Solibri

Delivery

- Live Virtual Training
- Face 2 Face Training
- Ci Learning (video recording)

Duration



Cost





Archicad for Interiors

Course Outline

- Archicad Libraries and understanding Objects
- Design Options
- Learn to use Hotlinks
- Create Custom Surfaces and save them for re-use
- Model 3D Wall Panelling and Ceilings
- Create a Reflected Ceiling Plan
- Modelling with Custom Profiles
- Work with custom Schedules
- Publish projects as a BIMx

Course Benefits

- Learn the best workflows for Interior Design and Detailing
- Comprehensively cover essential workflows including real-world scenarios.
- Live Trainers facilitating workflow testing and enquiries.

Who should attend

Intermediate level of experience with Archicad

Delivery

- Live Virtual Training
- Face 2 Face TrainingCi Learning (video

recording)

Duration





Ci Tools Training

Course Outline

- Fundamentals of the Ci Tools
- Time Tracker
- Doors & Windows
- Cabinets
- Objective
- Electrical
- Coverings
- Sites
- Detail Elements
- Annotate
- Keynotes
- Metadata

Course Benefits

• Learn to use the Ci Tools and apply them on your current Archicad workflows to improve efficiency.

Who should attend

Archicad users of all levels who would like to learn more about Ci Tools.

Delivery



- Live Virtual TrainingFace 2 Face Training
- Ci Learning (video recording)

Duration



Cost

Provided on request

Template Training

Course Outline

- Developing strategies around template creation
- Different types of Templates
- Project Setup
- Understanding Attributes
- Data Management
- Project Structure
- Usability and Work Environments
- Template Management methods

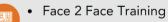
Course Benefits

- Learn the best workflows and get started on creating your own company Template.
- Comprehensively cover essential workflows and in-depth understanding of Archicad's creative capability.
- Live Trainers facilitating workflow testing and enquiries.

Who should attend

- Intermediate level of experience with Archicad
- A recommended 70% pass on this comptency quiz would be ideal to attempt this course.
 https://learn.graphisoft.com/visit or_catalog_class/show/40224

Delivery

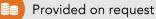


 Ci Learning (video recording)





Cost





TRAINING COURSE - EDU PACKAGES

Empower students and teachers with our expertly curated training packages, designed to deliver maximum value and equip you with essential skills for success in today's dynamic environment.

*Terms and conditions apply. Exclusively for students and teachers only.



Archicad EDU	Archicad EDU	Archicad EDU	Archicad EDU	Archicad EDU	Archicad EDU
Pack 1	Pack 2	Pack 3	Pack 4	Pack 5	Pack 6
 Description 4 days training for Students covering Archicad Introduction to BIM Ci Tools Training 	 Description 4 days training for Students covering Archicad Introduction to BIM Ci Tools Training 12 months access to Ci learning 	 Description 4 days training for Teachers covering Archicad Introduction to BIM Ci Tools Training 	 Description 4 days training for a class of 10 to 20 students covering Archicad Introduction to BIM Ci Tools Training 	 Description 4 days training for a class of 21 to 40 students covering Archicad Introduction to BIM Ci Tools Training 	Description 12 Month Access to Ci learning for all Ci registered users. (List of students with graduation dates required)
AU Price	AU Price	AU Price	AU Price	AU Price	AU Price
\$ 800	\$ 1,000	Free	\$ 2,500	\$ 2,200	\$ 2,500/year
NZ Price	NZ Price	NZ Price	NZ Price	NZ Price	NZ Price
\$ 880	\$ 1,100	Free	\$ 2,750	\$ 2,420	\$ 2,750/year



TRAINING COURSE - CORPORATE PACKAGES

Unlock your potential with our Corporate training packages. Design for those seeking growth, our comprehensive bundles deliver strategic value and guide you through a progressive learning journey, empowering you to excel and lead in your field.

Corporate Pack 1

Description

Training pack includes 7 days of training covering:

- Archicad Introduction to BIM
- Archicad
 Intermediate
- Ci Tools
- Interior Design Trainings

Trainings must be completed in 6 months from Purchases

AU Price \$ 2,800

NZ Price \$ 3,080

Corporate Pack 2

Description

Training pack includes 5 days of training covering:

- Archicad Introduction to BIM
 Archicad
 - Intermediate
 - Ci Tools

(Face to Face) Trainings must be completed in 6 months from Purchases

AU Price \$ 1,850

NZ Price \$ 2,035

Corporate Pack 3

Description

Training pack includes 4 days of training covering:

- Ci Tools
- Interior Design Trainings

(Face to Face) Trainings

must be completed in 6

months from Purchases

AU Price

\$ 1,950

NZ Price

\$ 2,145

Corporate Pack 4

Description

Training pack includes 6 days of training covering:

- Archicad Introduction to BIM
- Ci Tools
- Interior Design Trainings

(Face to Face) Trainings must be completed in 6 months from Purchases

AU Price \$ 2,500

NZ Price \$ 2,750